Wiltshire Council

Wiltshire Pension Fund Committee

14 December 2022

Key Financial Controls Report

Purpose of the Report

1. The purpose of this report is to highlight the significant issues in relation to the Fund's key financial controls.

Background

2. Officers in the investments and accounting team have been reporting on various key accounting measures for some time and have developed a program of planned improvements to various processes and controls. The purpose of this report is so that the Committee and Local Pension Board can easily review key areas and monitor progress against planned improvements.

Key Considerations for the Committee / Risk Assessment / Financial Implications

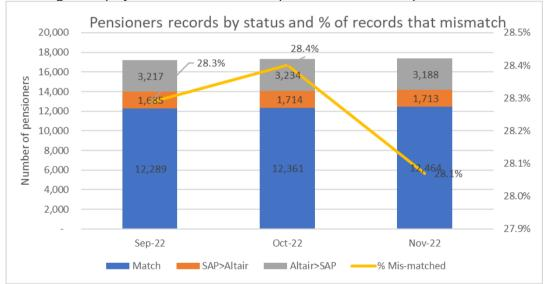
Accounts and Annual Report

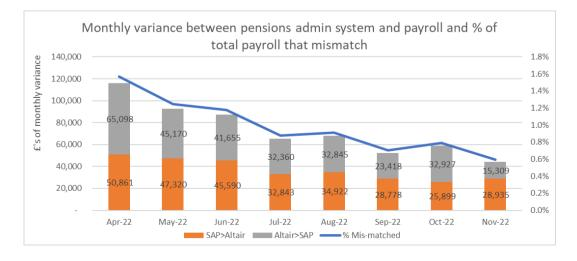
- 3. Final sign off for the full Wiltshire Council Accounts for 2019/20 and 2020/21 continues to be delayed, the Pension fund accounts form a part of the full Council accounts and the delay, which is due to an issue within the Wiltshire Council figures, has meant the pension fund accounts have not received their final audit opinion for inclusion in the annual report. All work has been completed by the auditors on the Pension Fund accounts for 2019/20 and 2020/21. To ensure we comply with The Pensions Regulator (TPR) requirement to publish the report, it is available on the website with a note stating the audit opinion will be included when available.
- 4. The latest update from the Auditors and the Council Finance team is that the 2019/20 accounts are scheduled for sign off in February 2023. To prepare for this, Pension Fund officers have prepared a subsequent events note to be included in the 2019/20 accounts. This is required as part of accounting regulations to note significant events between the balance sheet date and the date of signing. Given the length of time much has happened, however to help keep this note brief we have agreement from the auditors to direct readers to the later accounts already published for much of the details.
- 5. The external auditors have completed all their audit testing of the pension fund accounts and annual report for 2021/22, so far no issues have been identified and no changes required for the annual report and accounts. The final work to be completed by the external auditors are final reviews and quality controls checks which are expected to be completed by the end of December 2022. The full

process was planned to be completed by the end of November, however delays by the auditors, partly due to the pensions LDI issue has pushed completion back. Given the continued delay to the Council Accounts full sign off will not be possible until the Council accounts are up to date.

Payroll reconciliations

- 6. Work to reconcile and correct discrepancies between the Altair pension admin system and SAP payroll records continues. A separate update is provided on this project elsewhere on this agenda. The reconciliation process to track the variance between the Altair pension admin system and the payroll has been running since April 2022. The reconciliation compares the annual pension payable on each system and quantifies the number of cases and value of discrepancies. In the last quarter improvements have been made to this process to exclude known or allowable variances to enable focus on real issues.
- 7. The following graphs show the extent of the variances between the two systems. There can be multiple reasons for the discrepancies which can range from a fundamental incorrect payment to data mismatch problems. Therefore the gross value of SAP>Altair or SAP<Altair figure represents the extent of the mismatch. Because all of these issues require resolution for the fund to move to a single integrated payroll it is relevant to report all such discrepancies.





- 8. This report categorises all cases £1.00 p/a as matching. The graphs show the number of cases at variance within three categories of monthly variance total. The majority of cases are below £5p/m however there are still a significant number of cases >£5p/m different, these cases will be resolved through the outsourcing project.
- 9. The reconciliation data shows a positive trend with the number and value of differences between the two systems reducing over time. The improvement has mainly come from work to develop and correct data issues between the two systems and how the reconciliation is built. Work to finalise cases being resolved by the administration team has also reduced the variance. Once the outsourced payroll reconciliation project commences these graphs will track the progress being made.

Integrated Systems

- 10. Project Evolve is ongoing within Wiltshire Council, this will deliver a replacement to the existing SAP payroll and accounting software. The pension team are members of implementation working groups, officers are working with the payroll and Evolve implementation teams to transfer existing pensioners to the new payroll system. Following a recent evaluation of the timeline by the project team implementation has been delayed beyond the planned commencement date of April 2023. A revised start date is being worked on by the project team.
- 11. Officers have commenced work with Heywoods, who provide the Altair system, to implement integrated payments. This will provide a new process for making all one-off payments to pensioners, e.g. lump sums, without the need to run reports and send separate information to the council accounts payable team. Initial training and testing of the system is underway. The testing period has been longer than expected due to issues with the system. A phased roll out plan will be developed to commence making one off payments via this new system in the new year.
- 12. Following implementation of the new Evolve payroll a plan will be prepared to transfer pensioners onto the new integrated payroll within Altair. This would take place once the reconciliation process between Altair and payroll is completed and post implementation of Evolve when the Council payroll team would have available resources. More detail on these plans will be included in the business plan and future papers.

Quarterly Financial Performance Dashboard

	Wiltshire Pension Fund - Key Financial Controls Dashboard										
Control Area	RAG Oct-22	Items reviewed under this control area	Comments on Performance	Ongoing Actions							
1. Employer Contributions	0.1.22	Timely and acurate payment of employer contributions each month.	See summary performance table for full details. Almost all employers paying on time and with the correct rate.								
2. Payroll		Monthly payroll sign off process checking starters and leavers plus reconciliation of Altair to Payroll	New reconciliation process being used to montior discrepancies between the pension admin system and payroll, reported on within this paper.	Large amount of work required to be completed to resolve discrepancies between the two systems. Outsourced provider appointed to resolve discrepancies above £5p/m. Process bein developed to resolve issues below £5p/m							
3. Cashflow, banking and capital calls		Maximum and minimum cash balances, private markets capital calls and distributions and treasury performance.	See summary performance table for full details. All capital calls met on time.	Investmet manager selected to provide the SALAMI portfolio, undergoing legal due diligence.							
4. Balance Sheet Reconciliations		All balance sheet control codes are reviewed for accuracy and outstanding issues.	All control codes have been reviewed and checked, no unexplanined balances.	None							
5. Altair Checks		Check between the ledger and pension admin system (altair) that any transactions, such as payments or receipts match the admin system.	All reconciliations have been undertaken discrepancies have been signficnatly reduced following active engagement with the Admin team to review old cases.	Administration team working with finance team to resolve discrepancies and reduce final outstanding items							
6. Financial Budget Reporting		Review of year to date and forecast operating budget perofmance, or any unusual monthly movements on the overal fund account.	Budget forecast within plan, see detailed schedule later in this paper for information on assumptions.	Continued review of forecast .							
No material concerns Minor issues outstanding Major issues outstanding											

13. The following table provides further details for performance dashboard item 1. Employer contributions.

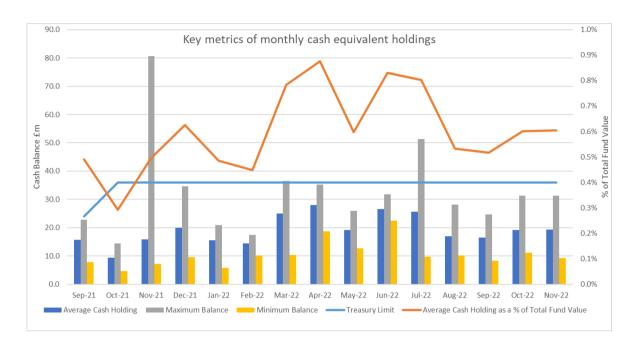
Summary of	Summary of Contributions Payment Performance													
Quarter	Payroll		Paid contrib	outions £00	0's	Average la overdue con total d	tributions			nployers status				
	Month	Total	On Time	Late	Late Days Late		Days	On time Late		Not				
		Payment	Payment	Payment	Payment %	Recd	Overdue	On time Late		Received				
Q1	Apr-22	8,099	5,256	2,842	54.1%	19.4	-	157	18	-				
Q1	May-22	7,732	4,723	3,003	63.6%	7.9	-	155	20	-				
Q1	Jun-22	7,815	7,794	22	0.3%	18.9	-	165	10	-				
Q2	Jul-22	7,836	6,993	66	0.9%	5.8	-	167	6	-				
Q2	Aug-22	7,518	7,265	253	3.5%	16.1	-	162	10	-				
Q2	Sep-22	7,535	7,522	13	0.2%	8.1	-	161	14	-				
Q3	Oct-22	7,813	7,003	809	11.6%	3.3	10.0	166	7	1				
Total	Q1	23,646	17,773	5,867	33.0%	15.4	-	477	48	-				
Total	Q2	22,889	21,780	332	1.5%	10.0	-	490	30	-				

14. One payment remains outstanding as at 29th November 2022, this is being actively chased by the fund. The majority of the late payments are received within a day or two of the deadline and all employers who have not paid are contacted immediately after the deadline day to remind them to pay. Persistently late payments or employers where we have problems are escalated to the employer relationship manager for resolution.

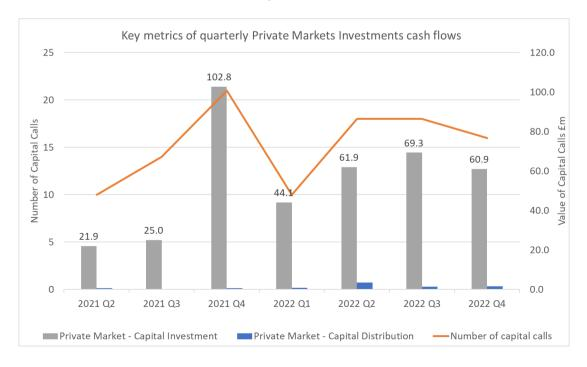
- 15. The following table provides further details for performance dashboard item 3. Cashflow, banking and capital calls. This table sets out the actual and forecast cashflow movements for 2022/23. The table separates the cashflow between operating cashflow, such as income from employers and payment of pensions and investing which includes rebalancing strategies or meeting private markets capital calls.
- 16. The average cash equivalent holding as a % of total fund assets remains small at around 0.8% 0.5% to minimise the detrimental effect of cash drag on overall performance.

	Summary Cashflow statement for Wiltshire Pension Fund													
		Actual A	Actual	Actual	Actual /	Actual	Actual	Actual	Actual	Forecast	Forecast	Forecast	Forecast	
£m equivalent		Apr-22	May-22	Jun-22	Jul-22	Aug-22	Sep-22	Oct-22	Nov-22	2 Dec-22	2 Jan-23	3 Feb-23	Mar-23	2022/23
Opening Cash Balance		28.7	18.9	25.9	22.5	10.1	12.0	16.8	31.4	17.1	1 11.5	5 19.2	20.4	28.7
Operating	Income	39.9	6.9	11.6	8.8	8.7	9.2	8.9	8.5	7.8	3 7.8	3 7.7	7.8	133.7
Operating	Expenditure	(9.5)	(10.9)	(9.1)	(11.4)	(10.0)	(10.1)	(9.7)	(10.3)	(13.2)	(10.1)	(9.8)	(10.1)	(124.3)
Investing	Private Market - Capital Investment	(40.1)	(5.9)	(15.9)	(43.8)	(21.2)	(4.3)	(6.3)	(22.5)	(32.2)	0.0	(10.9)	(10.9)	(213.9)
Investing	Private Market - Capital Distribution	0.0	3.5	0.0	0.0	1.3	0.0	1.6	0.0	0.0	0.0	2.2	2.2	10.9
Investing	Listed Market - Capital Withdrawal	0.0	13.3	10.0	34.0	23.0	10.0	20.0	10.0	32.0	10.0	12.0	12.0	186.2
Investing	Listed Market - Capital Investment	0.0	0.0	0.0	0.0	0.0	0.0	0.0	0.0	0.0	0.0	0.0	0.0	0.0
Investing	Other	0.0	0.0	0.0	0.0	0.0	0.0	0.0	0.0	(0.0)	0.0	0.0	0.0	0.1
	Closing Cash Balance		25.9	22.5	10.1	12.0	16.8	31.4	17.1	l 11.5	5 19.2	2 20.4	21.5	21.3
Maximum Balance		35.2	25.9	31.8	51.4	28.1	24.7	31.4	31.3	45.8	3 27.3	3 28.4	29.6	
Minimum Ba	lance	18.6	12.6	22.4	9.7	10.2	8.4	11.1	9.2	2 11.5	5 11.0	20.4	21.4	
Average Cash	n Holding	28.0	19.1	26.6	25.7	17.0	16.5	19.2	19.4	17.3	3 19.5	5 23.2	24.2	
Average Cash	n Holding as a % of Total Fund Value	0.9%	0.6%	0.8%	0.8%	0.5%	0.5%	0.6%	0.6%	6 0.5%	6 0.6%	6 0.7%	0.8%	
Number of ca	apital calls	6	6	6	7	8	3	5	9) 2	2 () () 0	52
Number of lis	sted market withdrawals	0	1	1	1	2	1	1	1	l 1	1 1	1 () 0	10
	Maximum Balance		25.9	31.8	51.4	28.1	24.7	31.4	31.3	45.8	3 27.3	3 28.4	29.6	
Minimum Balance		18.6	12.6	22.4	9.7	10.2	8.4	11.1	9.2	2 11.5	5 11.0	20.4	21.4	
				•									•	
Net Cashflov	Operating	30.4	(3.9)	2.4	(2.6)	(1.3)	(0.9)	(0.8)	(1.8)	(5.4) (2.3)) (2.1)	(2.3)	9.4
Net Cashilov	Investing	(40.1)	10.9	(5.8)	(9.8)	3.2	5.7	15.4	(12.5)	(0.2) 10.0	3.3	3.3	(16.6)

17. An investment manager has been selected to run the SALAMI (Strategic allocation to Liquid asset matching investments) portfolio, legal due diligence is being undertaken prior to formal appointment and portfolio establishment, this will be up and running by the end of Q4 2022/23. This portfolio will allow the fund to maintain a smaller cash balance.



18. Cashflow activity for private markets capital calls have continued to be met as commitments made to Brunel Cycle 2 portfolios (Private Debt, Private Equity, Infrastructure & Secured Income) are called and the fund commitments to affordable housing. The Q4 figures shown below are as at the end of November 2022 with December still to be completed.



Planned improvements and key items to monitor

19. The team has been making improvements to accounting processes in several areas. A summary of planned improvements, current issues and progress to date, is shown below:

Improvement / Issue	Last RAYG* rating	Current RAYG* rating	Comments
Payroll reconciliation			Reconciliation process is implemented and recording a gradual reduction in variances. This is reported on within this report. It shows the large number of discrepancies between the two systems. Aon will be commencing their work to resolve cases with differences over £5p/m. A process to resolve cases under this value is being designed.
Integrated systems			New plans are now being worked on to implement an integrated payroll and a one-off payments system within Altair. The payroll will be set-up, tested etc. and then pensioners would transfer to the new Evolve system and be moved to the Altair payroll in batches when the reconciliation work is complete and the payroll team have capacity. One-off payments is in the process of being implemented.
Evolve			Implementation of the SAP financial system will now be later than April 2023. The fund will continue to have access to a functional finance system and payroll until the new system is established. The pension is represented on key implementation working groups. The new system is in development to meet the Council and pension fund needs.
An overall review of reconciliations, and improved management information			Reconciliations are being reviewed monthly within the finance team and reported on. Cases causing discrepancies are being passed to the administration team for investigation. The finance team are working with the administration team to resolve issues, improvement have been seen in transfer in cases outstanding over the last quarter.
Wiltshire Council – Wiltshire Pension Fund SLA charge	mbor/Voll	ow/Groop	LPB Action Point – SLA Recharge Pension Fund Officers have received a draft SLA charge from the Council finance team in the summer. Further work is required to revise some of these calculations and then produce a full SLA document, officers are awaiting a response from the council team.

*RAYG = Red/Amber/Yellow/Green

Significant concern

Improvement / Issue	Last RAYG* rating	Current RAYG* rating	Comments
	Not starte	ed	
	Work has	3	
	commen	ced	
	Significar	nt progress	
	made		
	Complete under co	ed/situation	

Wiltshire Pension Fund Running Costs 2022-23

- 20. The operating budget includes core running costs of the fund; administration, governance and investment officers. The operating budget excludes fees for investment managers, these are reported annually and considered alongside investment returns.
- 21. To improve information available to Committee on the costs of Brunel a reference line has been included to show these costs at the bottom of the budget report. The annual cost includes Wiltshire's share of the running costs and in the last two years a cost of a provision made to cover the guarantee provided by the fund to Brunel to for pension liabilities. In year ending March 2021 this was £666k, and in year ending March 2022 an additional £111k was charged to increase the provision. The forecast for March 2023 includes no adjustment for this and only includes the underlying running costs of just over £1m.
- 22. The pension fund is forecasting an underspend of £653k versus the operating budget for 2022/23, based on known expenditure to the end of November 2022. The main item of underspend relates to £700k of timing difference on the implementation of two key projects, the payroll reconciliation and backlog clearance. The table at the bottom of the budget summary shows that for each project £50k of costs has been forecast. Separate updates on the projects are included elsewhere on this agenda. These budget costs will be rolled forward into the budget proposal for 2023/24.
- 23. Excluding this underspend the fund is forecasting a small overspend, the key cause of this has been a higher than budgeted pay award to all council staff. The budget included a pay award of 2%, the actual award was an increase for all staff of £1,925, this increased total staffing costs by £64k c4% for the year.
- 24. Other variances to budget have been some of the high value systems contracts incurring inflationary increases greater than included in the plan. This overspend is offset by lower than expected advisory fees, notably a saving on reporting previously provided by Mercer now provided by officers. Also no expenditure forecast for a selection process for a new renewable infrastructure manager. Additional fee's have been forecast for administration support throughout from January to the end of March 2023, a verbal update on this matter will be provided

at Committee, this is partially offset by some other operational underspends, such as travel and conferences.

		Prior Year		2022/23				
£000's	2019/20	2020/21	2021/22	Forecast	Budget	Variance	% Variance	
Investment administration staffing costs	119		206	194	198	4		
Investment administration travel/conferences/training costs	0			4	8	4		
Total investment administration costs	120	116	230	198	206	8	4%	
Pension scheme administration staffing costs	996	1,036	1,152	1,326	1,267	(59)	-5%	
Staff training	19	,	,	28	28	(33)		
Corporate charges	311			311	311	0		
Pension administration systems and data cleansing	310		328	629	622	(7)		
Other administration costs	107		28	322	970	648		
Total scheme administration costs	1,743	1,775	1,838	2,617	3,199	582		
Oversight & governance staffing costs	246	180	225	236	238	2	1%	
Training and conferences	8	0	24	20	28	8	28%	
Subscriptions, memberships and levies	34	32	44	33	36	3	7%	
Actuarial services	214	154	147	319	319	0	0%	
Audit	10	37	27	83	83	0	0%	
Legal fees	13	11	28	49	49	0	0%	
Advisory fees	142	196	276	228	279	51	18%	
Corporate charges & other costs	149	165	144	146	146	0	0%	
Total oversight & governance costs	815	775	916	1,115	1,178	63	5%	
Local Pension Board costs	14	14	15	25	25	0	0%	
Total operational running costs	2,692	2,679	2,998	3,955	4,608	653	14%	
Number of Members	80,824	82,454	82,454	82,454	82,454			
Total Running Cost per member (Admin & Governance)		£ 31.09	-	£ 45.57	•	£ 7.82	15%	
Underlying Running Costs Per member 22/23	1 31.03	1 31.03	1 33.30	2 43.37	2 33.33	2 7.02	13/0	
Valuation & SAA				207	207	0		
Altair Payroll & Implementation				308	308	0		
Payroll Reconciliation				50	350	300		
Backlog Clearance				50	450	400		
Systems Review				20	20	0		
Exclude One off Costs				635	1,335	700		
Underlying Running Costs				3,320	3,273	(47)		
Revised Running costs per member				£ 40.26	£ 39.69	-£ 0.57		
Reference item - Managed as part of investment manager fees								
Reference item - Manageu as part of investment manager fees				 				

Environmental Impacts of the Proposals

25. There is no known environmental impact of this report.

Safeguarding Considerations/Public Health Implications/Equalities Impact

26. There are no known implications at this time.

Proposals

27. The Committee is asked to use this report to monitor progress against resolving the issues which have been identified, and the progress made to develop accounting and control improvements.

Report Author: Chris Moore, Pension Fund Accounting and Investments Officer

Unpublished documents relied upon in the production of this report:

NONE